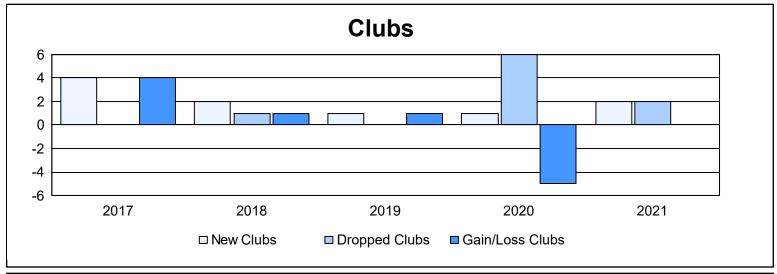
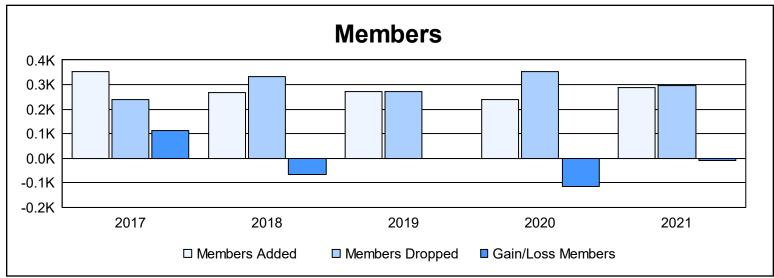
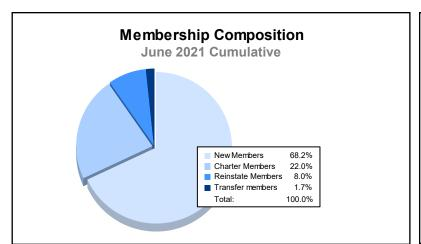
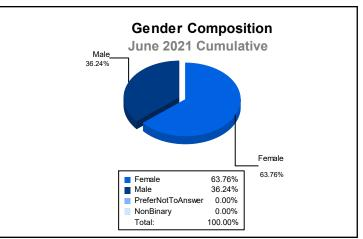
District 20 K1 As of June 2021 Cumulative

| Year | New Clubs | Dropped Clubs | Gain/ Loss Clubs | New Members | Charter Members | Reinstate Members | Transfer Members | Total Member Added | Total Members Dropped | Gain/ Loss Members |
|-----------|--------------|------------------|------------------------|----------------|--------------------|----------------------|---------------------|--------------------------|-----------------------------|--------------------------|
| 2016-2017 | 4 | 0 | 4 | 237 | 102 | 11 | 3 | 353 | 239 | 114 |
| 2017-2018 | 2 | 1 | 1 | 207 | 43 | 11 | 6 | 267 | 333 | -66 |
| 2018-2019 | 1 | 0 | 1 | 223 | 30 | 6 | 11 | 270 | 270 | 0 |
| 2019-2020 | 1 | 6 | -5 | 155 | 31 | 7 | 45 | 238 | 353 | -115 |
| 2020-2021 | 2 | 2 | 0 | 195 | 63 | 23 | 5 | 286 | 296 | -10 |
| Average | 2 | 2 | 0 | 203 | 54 | 12 | 14 | 283 | 298 | -15 |









MBR0065 Page 2 of 2 6/7/2022 2:06:59PM